

1-888-868-5568

# How to get in a car with your sore knee

## To get into a car, follow these 5 steps:

### Step 1

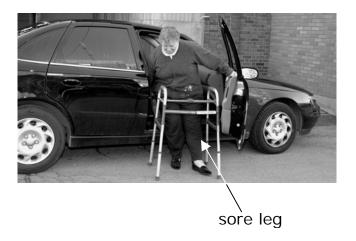
Have your driver:

- Open car door fully.
- Roll down the window.
- Move bottom of seat as far back as it will go.
- Tilt backrest.



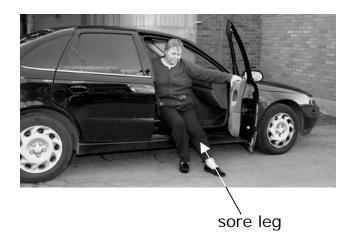
### Step 2

- Back up to the seat until you feel it behind your legs. Move sore leg forward.
- Put one hand on the back of the seat.
- Put the other hand on the car door.
- Sit down slowly.




#### Step 3

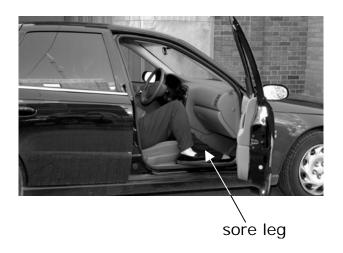
• Slide as far back as you can go.



### Step 4

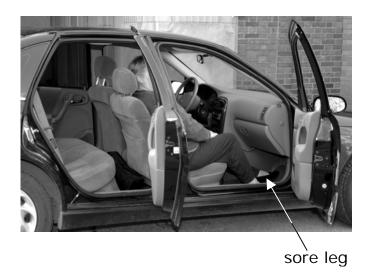
- While leaning back, bring one leg into the car.
- Bring the other leg into the car.





#### Step 5

Sit up straight or lean back.



- ✓ You are ready to go!
- ✓ To get out of the car reverse the 5 steps.

Getting in and out of all vehicles including vans and SUVs is almost the same as a car. You may need to make some adjustments depending on your height and physical condition.

Please talk with your therapist if you have any concerns about getting into your vehicle.











This program is part of the Hamilton, Niagara, Haldimand and Brant Local Health Integration Network

www.replacemyjoint.ca